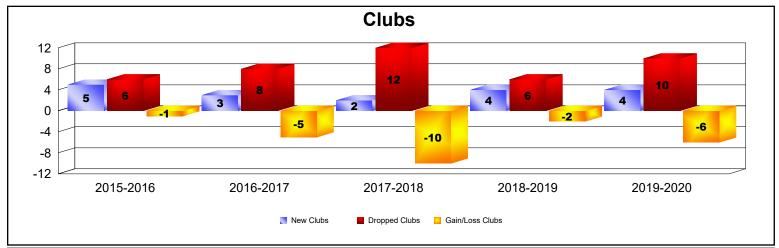
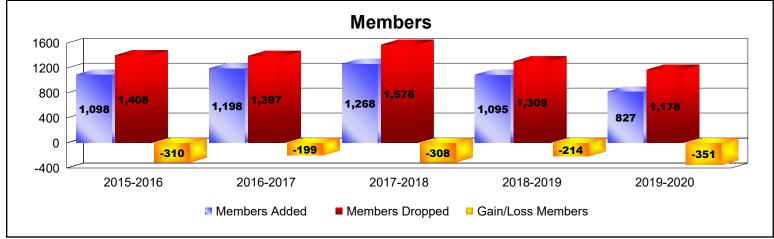
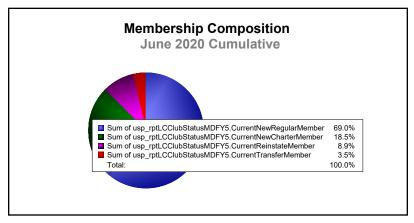
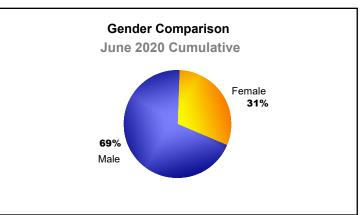
Multiple District 11

Year	New Clubs	Dropped Clubs	Gain/ Loss Clubs	New Members	Charter Members	Reinstate Members	Transfer Members	Total Member Added	Total Members Dropped	Gain/ Loss Members
2015-2016	5	6	-1	847	142	74	35	1,098	1,408	-310
2016-2017	3	8	-5	969	118	60	51	1,198	1,397	-199
2017-2018	2	12	-10	1,011	110	71	76	1,268	1,576	-308
2018-2019	4	6	-2	870	104	69	52	1,095	1,309	-214
2019-2020	4	10	-6	571	153	74	29	827	1,178	-351
Average	4	8	-5	854	125	70	49	1,097	1,374	-276









MBR0065 Page 1 of 1 9/9/2020 2:55:58AM